

Phone: (08) 9417 9908,

Address: 60 Miguel Road, Bibra Lake, WA 6163

ABN: 50 047 695 841

Email: craig@weldingsolutions.com.au

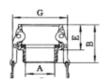
WATER TRUCKS & PARTS SKID MOUNTED TANKS PRESSURE WASHER TRAILERS FABRICATION & REPAIRS





| Type A Ca | mloc | k - Mal | e Ca | mlock | / Fem | ale E | 3SP | | |
|---------------------------|------------|------------|----------|-------------|-------------|----------|-------|----------|-----------|
| Dimensions in millimetres | 1/2" 15 | 3/4" 20 | 1" 25 | 11/4" 32 | 11/2" 40 | 2" 50 | 21/2" | 3" 80 | 4" 100 |
| A | 21 | 21 | 24 | 28.5 | 36 | 45 | 56.5 | 73 | 98 |
| В | 38 | 38 | 48 | 56 | 60 | 64 | 87 | 73 | 78 |





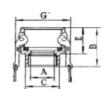
| Type B Camlock - Female Camlock / Male BSP | | | | | | | | | | |
|--|------------|------------|----------|-------------|-------------|----------|-------------|----------|-----------|--|
| Dimensions in millimetres | 1/2" 15 | 3/4" 20 | 1" 25 | 11/4" 32 | 11/2" 40 | 2" 50 | 21/2" 65 | 3" 80 | 4" 100 | |
| Α | 14 | 14 | 24 | 28 | 35 | 51 | 58 | 72 | 98 | |
| В | 52 | 52 | 64 | 72 | 73 | 80 | 90 | 94 | 101 | |
| E | 32 | 32 | 40 | 48 | 49 | 54 | 59 | 60 | 62 | |
| G | 53 | 52 | 60 | 78 | 95 | 9.0 | 110 | 197 | 156 | |





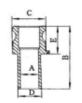
| Type C Camlock - Female Camlock / Male Hosebarb | | | | | | | | | | |
|---|------|------|-----|-------|-------|-----|-------|-----|-----|--|
| Dimensions | 1/2" | 3/4" | 1" | 11/4" | 11/2" | 2" | 21/2" | 3" | 4" | |
| in millimetres | 15 | 20 | 25 | 32 | 40 | 50 | 65 | 80 | 100 | |
| A | 14 | 14 | 20 | 25 | 31 | 43 | 55 | 67 | 92 | |
| В | 92 | 92 | 105 | 118 | 121 | 138 | 155 | 164 | 175 | |
| D | 20 | 20 | 26 | 33 | 39 | 52 | 65 | 77 | 103 | |
| E | 32 | 32 | 40 | 48 | 49 | 54 | 59 | 60 | 62 | |
| G | 53 | 53 | 60 | 78 | 85 | 96 | 110 | 127 | 156 | |





| Type D Camlock - Female Camlock / Female BSP | | | | | | | | | | | |
|--|------|------|----|-------|-------|-----|-------|-----|-----|--|--|
| Dimensions | 1/2" | 3/4" | 1" | 11/4" | 11/2" | 2" | 21/2" | 3" | 4" | | |
| in millimetres | 15 | 20 | 25 | 32 | 40 | 50 | 65 | 80 | 100 | | |
| Α | 16 | 19 | 26 | 30 | 39 | 50 | 58 | 72 | 98 | | |
| В | 52 | 52 | 62 | 68 | 71 | 78 | 85 | 91 | 96 | | |
| С | 32 | 32 | 40 | 48 | 56 | 67 | 83 | 96 | 127 | | |
| E | 32 | 32 | 40 | 48 | 49 | 54 | 59 | 60 | 62 | | |
| | E9 | E9 | 20 | 70 | o.c | oe. | 110 | 107 | 150 | | |





| G | 55 | 55 | 00 | 10 | 03 | 30 | 110 | 127 | 150 |
|----------------|-------|---------|-------|-------|--------|-------|-------|-----|-----|
| Type E Ca | amloc | k - Mal | le Ca | mlock | / Male | e Hos | ebarb | | |
| Dimensions | 1/2" | 3/4" | 1" | 11/4" | 11/2" | 2" | 21/2" | 3" | 4" |
| in millimetres | 15 | 20 | 25 | 32 | 40 | 50 | 65 | 80 | 100 |
| Α | 14 | 19 | 24 | 28 | 35 | 48 | 58 | 72 | 98 |
| В | 98 | 98 | 110 | 121 | 125 | 140 | 158 | 170 | 182 |
| D | 20 | 20 | 26 | 33 | 39 | 52 | 65 | 77 | 103 |
| E | 40 | 40 | 46 | 53 | 56 | 61 | 65 | 66 | 70 |
| С | 34 | 34 | 38 | 48 | 56 | 66 | 80 | 102 | 132 |





| Type F Ca | mloc | k - Mal | e Ca | mlock | / Male | BSP | | | |
|----------------|------|---------|------|-------|--------|------------|-------|-----|-----|
| Dimensions | 1/2" | 3/4" | 1" | 11/4" | 11/2" | 2" | 21/2" | 3" | 4" |
| in millimetres | 15 | 20 | 25 | 32 | 40 | 50 | 65 | 80 | 100 |
| A | 21 | 21 | 24 | 28.5 | 36 | 45 | 56.5 | 73 | 98 |
| В | 56 | 56 | 72 | 80 | 84 | 88 | 100 | 106 | 114 |
| С | 32 | 32 | 40 | 48 | 56 | 67 | 83 | 96 | 127 |
| E | 39 | 39 | 48 | 56 | 61 | 62 | 69 | 74 | 79 |





| Type DC | Camlo | ck - D | ust C | ap | | | | | | |
|----------------|-------|--------|-------|-------|-------|----|-------|-----|-----|--|
| Dimensions | 1/2" | 3/4" | 1" | 11/4" | 11/2" | 2" | 21/2" | 3" | 4" | |
| in millimetres | 15 | 20 | 25 | 32 | 40 | 50 | 65 | 80 | 100 | |
| В | 45 | 45 | 54 | 65 | 69 | 80 | 84 | 85 | 94 | |
| E | 32 | 32 | 40 | 48 | 49 | 54 | 59 | 60 | 62 | |
| G | 53 | 53 | 60 | 78 | 85 | 96 | 110 | 127 | 156 | |





| Type DP Camlock - Dust Plug | | | | | | | | | | |
|------------------------------|------------|------------|----------|-------------|-------------|----------|-------------|----------|-----------|--|
| Dimensions in millimetres | 1/2" 15 | 3/4" 20 | 1" 25 | 11/4" 32 | 11/2" 40 | 2" 50 | 21/2" 65 | 3" 80 | 4" 100 | |
| A | 21 | 21 | 24 | 29 | 36 | 45 | 57 | 73 | 98 | |
| В | 37 | 37 | 44 | 55 | 64 | 68 | 70 | 80 | 80 | |